CU900 SERIES

CUSTOM CABINET UNIT HEATER



IDEAL SPACES

- School Hallways
- Churches
- **Transportation Terminals**
- Stairwells
- Entrance Ways
- Vestibules
- Lobbies
- Mechanical Rooms

STANDARD COLOR

White

ADDITIONAL COLORS

- Beige
- Bronze
- Aluminum
- Black

Custom Colors also available

DIMENSIONS

26-3/8"H x 9-3/4"D (length varies)

TEMP RANGE

55°-85°F


CFM

200 – 1000









Contemporary Aesthetics

- Contemporary design to match modern and future architect specifications
- Standard stamped grille with optional ducted grilles

Easy Install and Maintenance

- One-person maintenance on ceiling applications with hinged front panel
- Front cover interlock de-energizes unit when front cover is removed for added safety
- Disposable air filter mounted in inlet air stream; optional permanent and washable aluminum filters available

Robust Design

- Cabinet constructed of heavy 16-gauge cold-rolled steel to provide strength and finished with a polyester powder coating for corrosion resistance
- Motors are mounted with automatic thermal overload protection; motor fuse protection is provided on all heaters to meet safety requirements
- Comes standard with two thermal safety cutouts to automatically shut off and protect the heater in the event of overheating. Automatic thermal limit reactivates the heater when operating temperature returns to normal. Manual reset limit requires unit to be powered down and inspected before operation can resume.

*Optional feature. Contact sales representative or factory regarding optional features available, including: inlet and discharge duct collars; dead-front and fused dead-front disconnect switches; and trim kits. See page 39 to find out how to order cabinet unit heaters.



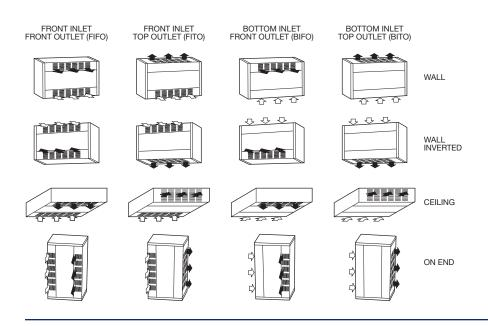
CU900 SERIES

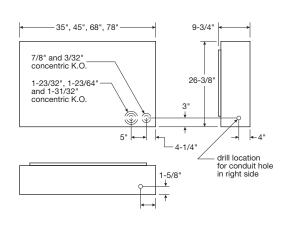
CUSTOM CABINET UNIT HEATER

Custom Cabinet Unit Heaters: Custom Models and Specifications

SERIES	KW	BTU/HR	FINAL AIR TEMP	CFM*	208 1 PH 60 HZ	208 3 PH 60 HZ	240 1 PH 60 HZ	240 3 PH 60 HZ	277 1 PH 60 HZ	480 3 PH 60 HZ
CU935 35 in. (L) 120 LBS.	2	6,826	85	250	10	6	9	6	8	3
	3	10,239	98		15	9	13	8	12	4
	4	13,652	111		20	12	17	10	15	6
	5	17,065	123		25	15	22	13	19	7
	6	20,478	136		30	17	26	15	22	8
	7	23,891	148		34	20	30	18	26	9
	8	27,304	161		39	23	34	20	30	10
CU945 45 in. (L) 160 LBS.	4	13,652	85	500	20	12	18	11	16	6
	6	27,478	98		30	18	26	16	23	8
	8	27,304	111		40	23	34	20	30	11
	10	34,130	123		48	29	43	25	37	13
	12	40,956	136		59	34	51	30	44	16
	14	47,782	148		68	40	59	35	52	18
	16	54,608	161		78	46	68	40	59	20
CU968 68 in. (L) 260 LBS.	15	51,195	123	750	74	44	64	38	56	20
	21	71,673	148		-	60	89	52	78	27
	24	81,912	161		-	69	-	60	-	31
CU978 78 in. (L) 300 LBS.	20	68,260	123	1,000	-	58	86	50	74	26
	24	81,912	136		-	69	-	60	-	31
	28	95,564	148		-	80	-	70	-	36
	32	109,216	161		-	91	-	79	-	41

NOTE: RED numbers represent circuit breakers or fused disconnect required. +Based on 60°F inlet air temperature. *Values shown is high speed









CU900 SERIES

CUSTOM CABINET UNIT HEATER

ACCESSORIES										
CATALOG NO.	DESCRIPTION	COMPATIBLE WITH	FUNCTION	SHIP WT. (LBS)						
CU935RTK		CU935		3						
CU945RTK	O-iliaa ay Wall Daasa Trias Kit	CU945	Provides a neat finish to semi–recessed	4						
CU968RTK	Ceiling or Wall Recess Trim Kit	CU968	or full recessed application.	6						
CU978RTK		CU978		7						
CU935BK		CU935		9						
CU945BK	[]/T C D V:4	CU945	16 gauge, muted black base is recessed from the	10						
CU968BK	Floor/Toe–Space Base Kit	CU968	heater front and sides to provide an attractive and practical floor mounting application.	13						
CU978BK		CU978		15						
CU935WF		CU935		4						
CU945WF	Permanent, Reusable	CU945	Replaces standard filter	6						
CU968WF	Washable Filter	CU968	Washable filter can be cleaned and replaced.	10						
CU978WF		CU978		12						

OPTIONAL FACTORY-INSTALLED ACCESSORIES ACCESSORY DESCRIPTION Built-in (or remote-mounted) single-pole, single-stage thermostat that cycles the element(s) and fan. Fan speed and element wattage Standard selected by the built-in HIGH or LOW selector switch. 2-STAGE THERMOSTAT Built-or Remote Built-in (or remote-mounted) two-stage thermostat that cycles 2/3 of the element for during first stage and full heat during second stage. Fan Optional cycles on high speed only. SMARTSERIES® PLUS Built-in (or remote mounted) two stage thermostat runs 2/3 elements on stage 1 and full heat for stage 2. Fan cycles on high speed only. Optional (Built-in or Remote) Comes with BACnet BMS compatibility, scheduling, cooling mode(Fan-Only), and keypad lock. Standard Supply terminal block in the control compartment. DEAD FRONT A three pole non-fused disconnect switch disconnects power to the heater. Design prevents entry into the control compartment until disconnect DISCONNECT SWITCH Optional switch is turned to the OFF position. Standard Supply terminal block in the control compartment. DEAD FRONT FUSED A three pole non-fused disconnect switch and circuit breaker(s) sized to the heater load protects heater and disconnects power to the heater. DISCONNECT SWITCH† Optional Design prevents entry into the control compartment until disconnect switch is turned to the OFF position. Standard ON/OFF SWITCH Built-in switch provides continuous fan operation with or without heat, or automatic fan cycling as the heat cycles on and off. Optional Standard KEY LOCK FOR FRONT COVER Two (2) toolhead key lock style spring latches prevent unauthorized adjustment of controls and provides additional safety from injury due to contact with internal components. **Optional** Standard Standard Architectural Grilles INLET OR DISCHARGE Collars provide easy connection of field supplied duct work. We do not recommend exceeding 0.2 in. wg external static pressure. Heater with DUCT COLLAR(S) **Optional** duct collars are supplied with a single speed high static motor. Standard Standard Architectural Grille LOUVER GRILLES Retrofit option to match the old louver design of the cabinet unit heater. This option is only available for both inlet a nd discharge openings Optional ordered at the same time. Can not be ordered separately.

NOTE: † Plus price of circuit breaker

UNIT HEATERS

CU900 SERIES

CUSTOM CABINET UNIT HEATER

